What Exists Report Overview: for the Village and Town of Potsdam

Presented by the Dissolution Study Committee on April 13, 2011



Dissolution Study Committee

- ▶ Village Representatives: Tim Connolly (chair); Michele Arnold; Ruth Garner; Eleanor Hopke; Alexandra Jacobs; Mark Lee; Rose Rivezzi; Will Siegfried; and Steve Warr.
- ▶ Town Representatives: Cindy Goliber; Jack McGuire; Dan Parker; Mario Pusateri; Marie Regan; and Mike Zagrobelny.

2

C

Tonight's Agenda

- Overview of the Dissolution Study Process
- ▶ Put the Study in Context
- ▶ Describe Key Highlights of "What Exists Report"*
- Describe Next Steps
- ▶ Give Community Opportunity to Comment
 - Tonight
 - Throughout the Study Process

* Report highlights from Draft What Exists Report dated March 30, 2011

CGR Inform & Empower

Why a Dissolution Study?

- Village Board appointed the Dissolution Study Committee to address two key questions:
 - ▶ 1) What would happen if the Village of Potsdam as a municipal entity ceased to exist because voters elected to dissolve the Village?
 - 2) If the Village does not dissolve, are there opportunities to change how municipal services are delivered that would benefit the Village and Town?

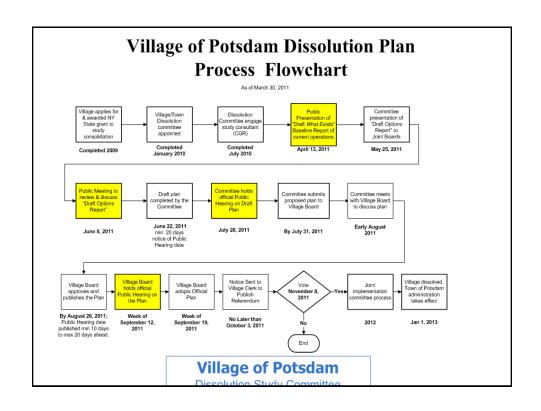
Dissolution Vote Process

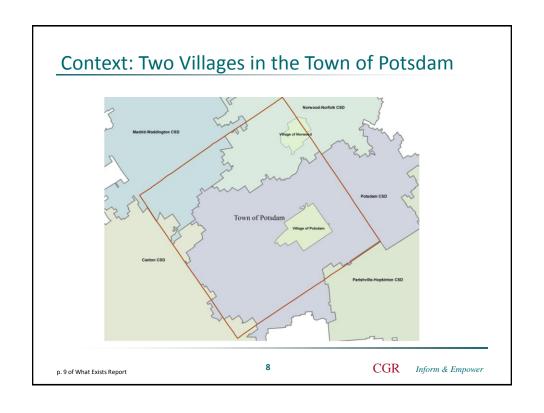
- Article 19 process requires study first then potential vote (we are last in the state under this process)
- Village of Potsdam received grant funds from NYS to fund the study
- Village Board has stated its intention to put a referendum on whether or not to dissolve the Village before the voters in the general Village election on November 8, 2011.
- If voters vote yes, the Village of Potsdam would dissolve December 31, 2012.

CGR Inform & Empower

4 Components to Dissolution Study

- 1. What Exists Report identify how the town and village currently provide services (tonight's meeting).
- Options Report identify and outline viable options for the future
- Full Dissolution Study and Plan includes recommendations and forms the foundation for the referendum for dissolution
- 4. Community Engagement and Input throughout the study at 3 public hearings; monthly committee meetings; comment forms; study website.





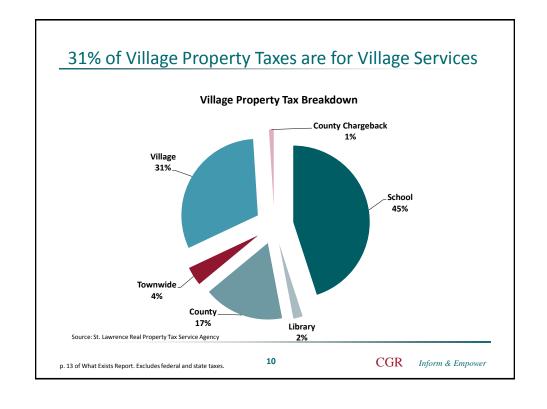
61% of the population of the Town of Potsdam resides within the Village of Potsdam

| Total Population, 1930-2009 | | | | | | |
|-----------------------------|--------------------|---------|------------|-------|--|--|
| | Town of Village of | | Village of | TOV | | |
| Year | Potsdam | Potsdam | Norwood | | | |
| 2009 | 16,300 | 9,873 | 1,577 | 4,850 | | |
| 2000 | 15,957 | 9,425 | 1,685 | 4,847 | | |
| 1990 | 16,822 | 10,251 | 1,841 | 4,730 | | |
| 1980 | 17,411 | 10,635 | 1,902 | 4,874 | | |
| 1970 | 16,382 | 9,985 | 2,031 | 4,366 | | |
| 1960 | 14,045 | 7,765 | 2,156 | 4,124 | | |
| 1950 | 12,437 | 7,491 | 1,916 | 3,030 | | |
| 1940 | 9,609 | 4,821 | 1,822 | 2,966 | | |
| 1930 | 8,880 | 4,136 | 1,848 | 2,896 | | |

Sources: U.S. Census Bureau

Notes: 2009 figures are U.S. Census population estimates. TOV is town-outside-village.

p. 10 of What Exists Report



Complexity in Local Taxation: Range of \$23.83 to \$50.99 (per \$1,000 assessed value) depending on property location and services received

| | County | Town wide | Village | тоv | Light Dist. | Sewer Dist. | Water Dist. | Fire | School | Library | Total Local Tax Rate |
|--|----------------------------|--------------|---------|------|----------------|----------------|----------------|------|--------|---------|----------------------------|
| Villages | | | | | | | | | | | |
| Village of Potsdam | 9.16 | 2.25 | 15.43 | - | - | - | - | - | 23.16 | 0.99 | 50.99 |
| Village of Norwood | 9.16 | 2.25 | 14.09 | - | - | - | - | - | 23.86 | - | 49.36 |
| Town Outside Village | Town Outside Village (TOV) | | | | | | | | | | |
| A) Postdam Central SD; No Lighting District | 9.16 | 2.25 | - | 0.19 | - | - | - | 0.76 | 23.16 | 0.99 | 36.52 |
| B) Potsdam Central SD; Sissionville Light Dist. | 9.16 | 2.25 | - | 0.19 | 0.60 | - | - | 0.76 | 23.16 | 0.99 | 37.11 |
| C) Potsdam Central SD; Hewittville Light Dist. | 9.16 | 2.25 | - | 0.19 | 0.84 | - | - | 0.76 | 23.16 | 0.99 | 37.35 |
| D) Potsdam Central SD; No Light Dist.; Unionville Water and Sewer Dist. | 9.16 | 2.25 | - | 0.19 | - | 7.32 | 7.14 | 0.76 | 23.16 | 0.99 | 50.97 |
| E) Norwood-Norfolk SD; No Lighting Dist. | 9.16 | 2.25 | - | 0.19 | - | - | - | 0.76 | 23.86 | - | 36.22 |
| F) Madrid-Waddington SD; No Lighting Dist. | 9.16 | 2.25 | - | 0.19 | - | - | - | 0.76 | 18.02 | - | 30.38 |
| G) Canton SD; No Lighting Dist. | 9.16 | 2.25 | - | 0.19 | - | - | - | 0.76 | 18.33 | - | 30.69 |
| H) Parishville-Hopkinton Central SD; No Lighting Dist. Source: St. Lawrence Real Pr | 9.16 | | - | 0.19 | - | - | | 0.76 | 11.47 | - | 23.83 |

Notes: County tax rate includes chargeback tax (.63). Norwood-Norfolk SD used in Village of Norwood tax rate.

p. 12 of What Exists Report

CGR Inform & Empower

3 Local Tax Centers

- Village
- ▶ Town wide (A General Funds and DA Town wide Hway funds)
- ▶ Town Outside Village (TOV) (B Funds and DB Hway funds)

Plus Additional Service Taxes:

User-based Fees (water, sewer, etc.)

12

How Tax Rates are Calculated

- Cost of providing services (less any revenues) spread over the value of taxable property
- Usually expressed as a rate per \$1,000 of assessed value

TOTAL TAX LEVY TAX RATE = TOTAL TAXABLE ASSESSED VALUE

p. 14 of What Exists Report.

13

CGR Inform & Empower

Current Tax Levies

- ▶ Village of Potsdam = \$2,666,664
- ▶ Town wide = \$1,087,730 (Town wide general and Town wide highway funds).
- ▶ Town Outside Village (TOV) = \$300,427
- ▶ Combined tax levy for the Village and Town = \$4,054,821.

p. 15 of What Exists Report; includes applied fund balance.

14

Village represents 37% of the Taxable Assessed Value of the Town

| 2011 Potsdam Taxable Assessed Value | | | | | |
|-------------------------------------|----------------|------------|---------------|-----------|--|
| | | | | % Tax | |
| | Taxable | % of Total | Tax Exempt | Exempt of | |
| | Assessed Value | Town | Value | Total | |
| | | | | Town | |
| Village of Potsdam | \$172,619,247 | 37% | \$349,188,680 | 89% | |
| Village of Norwood | \$40,314,080 | 9% | \$11,373,570 | 3% | |
| Town-Outside-Village (TOV) | \$256,959,532 | 55% | \$32,277,987 | 8% | |
| Total Town | \$468,213,410 | | \$393,682,920 | | |

- ▶ 89% of Tax Exempt Property is in the Village
- > \$349 mill. of total property value (\$522 mill.) in the Village of Potsdam is tax-exempt (67%)
- Village has smaller tax base because of tax exempts

p. 15 of What Exists Report.

15

CGR Inform & Empower

Current Tax Rates: \$26.84 Village and \$12.36 Town

Pay the same in county and town wide taxes. Remaining difference is the tax rate of TOV vs. Village.

| Potsdam: Current Tax Rates, | | | | | | |
|-----------------------------|---------|-------|--|--|--|--|
| per \$1,000 Assessed Value | | | | | | |
| | Village | TOV | | | | |
| County | 8.53 | 8.53 | | | | |
| Townwide | 2.25 | 2.25 | | | | |
| Town-Outside General | - | 0.00 | | | | |
| Town-Outside Hway | - | 0.19 | | | | |
| Village | 15.43 | | | | | |
| Fire | - | 0.76 | | | | |
| TOV County Chargeback | - | 0.63 | | | | |
| Village County Chargeback | 0.63 | | | | | |
| TOTAL | 26.84 | 12.36 | | | | |

Special District Tax Rates:

Hewittville Light 0.84 Sissonville Light 0.60 Unionville Sewer 7.32 Unionville Water

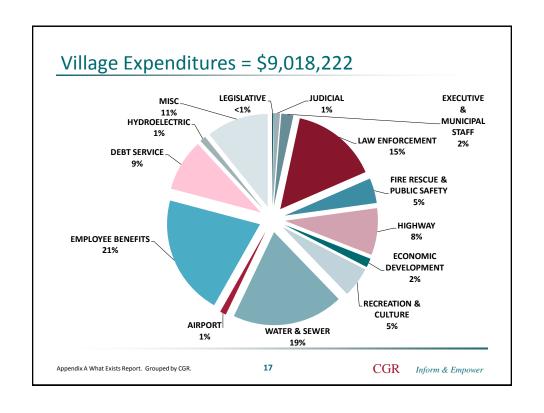
Source: St. Lawerence County Real Property Tax Service Agency Notes: Reflects 2010 tax rates. County chargebacks include workers compensation allocation, costs associated with Real Preoperty Tax Office Services, and Community College Tuition Fees.

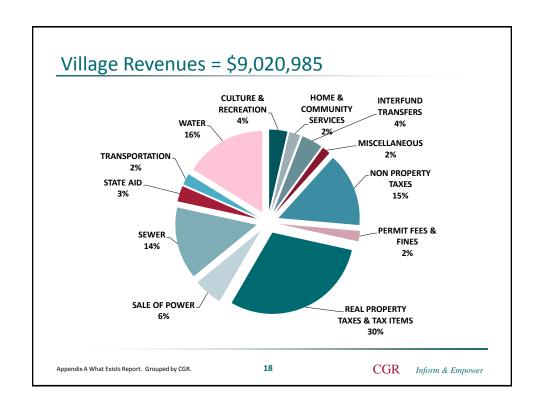
p. 16 of What Exists Report.

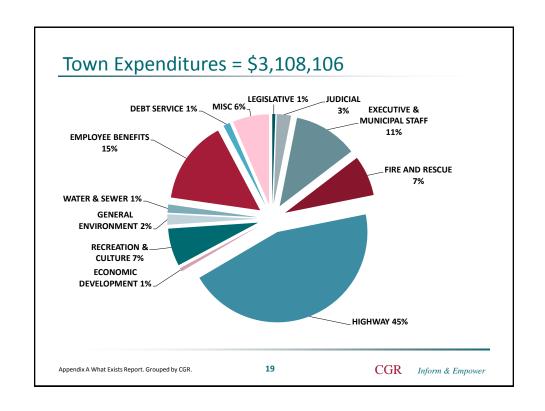
16

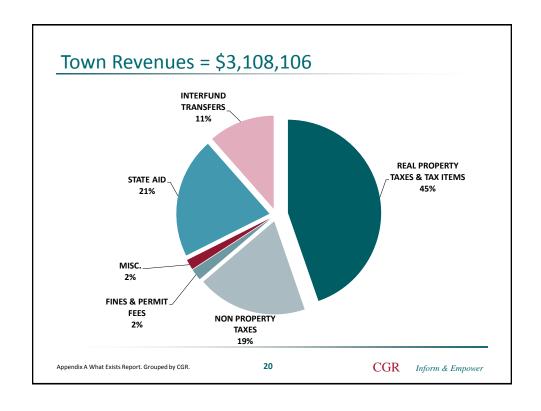
CGR

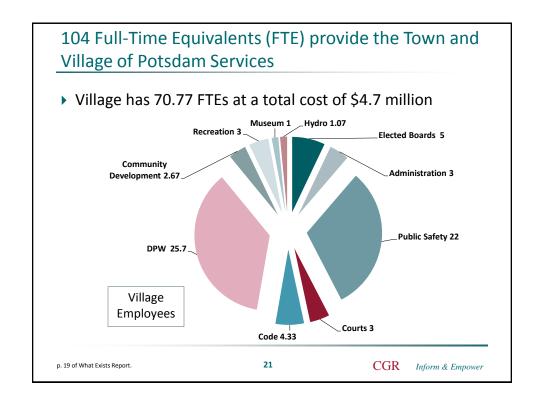
Inform & Empower

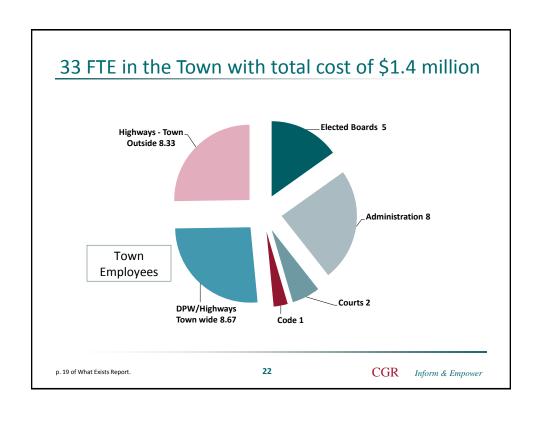












Equipment and Facilities

- List of Town and Village owned property is available in Appendix B of the What Exists Report
- List of Town and Village equipment can be found on the study website (www.cgr.org/potsdam) under reports

CGR Inform & Empower

Sub-Committee Reports by Function

- General Administration
- Public Works
- Police Services
- ▶ Fire and Rescue Services
- Courts
- Codes and Ordinances
- Community Development

24

General Administration

- Elected Leaders
 - ▶ Village Board 4 trustees and 1 mayor = \$87,020
 - ▶ Town Board 4 trustees and 1 supervisor = \$34,231
- Administrative Staff
 - ▶ Village 6 staff = \$444,049
 - ▶ Town 8 staff = \$334,456
 - Includes wage and benefit expenses associated with admin. functions only
- Property
 - Village-owned property = \$14 million
 - ► Town-owned property = \$1.3 million
- Agreements (airport, library, museum, recreation)

25

CGR Inform & Empower

Town and Village have a combined 43.25 FTEs to support DPW/Highway and utility operations.

| FTE - DPW/Highway Summary | | | | | | |
|---------------------------|---------|------|-------|--|--|--|
| Function | Village | Town | Total | | | |
| Street/Road Operations | 10.8 | 17 | 27.8 | | | |
| Hydro | 1.07 | - | 1.07 | | | |
| Water | 7.39 | - | 7.39 | | | |
| Sewer | 6.99 | - | 6.99 | | | |
| TOTAL | 26.25 | 17 | 43.25 | | | |

26

DPW and Highway: Street/Road Operations

- Village DPW
 - \$804,000 personnel costs (including benefits)
 - ▶ 10.8 FTE (inc. admin staff/excludes utility staff time)
 - \$421,700 operating costs (excluding personnel costs)
- ▶ Town Highway Department
 - \$782,221 personnel costs (including benefits)
 - ▶ 17 FTE
 - \$1.1 million operating costs (excluding personnel costs)
 - Town highway expenses allocated 45% town wide and 55% TOV

Chapter V. What Exists Report.

27

CGR Inform & Empower

Utilities are paid by user-fees

- Village Utilities Expenditures (includes benefits and operating costs)
 - \$1.28 million Water (7.39 FTE)
 - ▶ \$1.3 million Sewer (6.99 FTE)
 - \$518,000 Hydro-Electric (1.07)
 - \$187,000 Trash Collection (contracted)
- Town Utilities
 - Unionville Water and Sewer
 - > 35 residential customers and 1 paper plant
 - Supported by Town Highway Dept. staff
 - Trash Collection (individual property-owner decision)

Chapter V. What Exists Report.

28

Police Services

- Village
 - \$1.48 million personnel costs (including benefits)
 - ▶ 18 FTE
 - \$219,424 operating expenses (excluding personnel costs)
 - 20 retirees and 2 surviving spouses =\$307,000 per year
 - 2009 = 5,893 police incidents
 - ▶ Greatest incidents are Vehicle & Traffic
 - ▶ 9am to 5pm peak time
 - Little difference in day of the week (slight increases on Fridays)
 - ▶ Fewest incidents in February (423) and June (409)
 - Greatest incidents in September (594) and October (567)
- Town
 - Police protection provided by County Sheriff and NYS Police

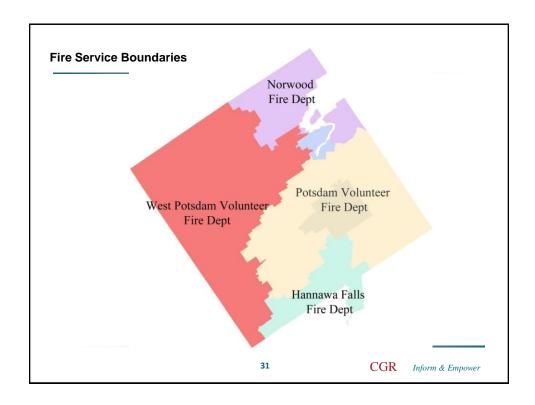
CGR Inform & Empower

Fire and Rescue services are provided by several departments

- Potsdam Fire Department
 - Village expense \$415,733 (includes 4FTE wages/benefits and operating
 - ▶ Town expense \$95,790
- 3 other fire departments in the town
 - Hannawa Falls
 - West Potsdam
 - Norwood
- Potsdam Volunteer Rescue Squad
 - Village and Town budgets combined payments: \$58,752 in 2010

Chapter VII. What Exists Report

30



Courts

- Village
 - ▶ \$183,000 personnel costs (including benefits)

 - ▶ \$4,900 operating costs (excluding personnel costs)
- ▶ Town
 - > \$90,801 personnel costs (including benefits)
 - ▶ 2.5 FTE
 - ▶ \$7,750 operating costs (excluding personnel costs)
- ▶ 2009 Combined Workload = 5,055
 - ▶ Village 2,710 cases
 - ▶ Town 2,345 cases

Chapter VIII. What Exists Report.

32

Code and Ordinances

- Village
 - \$121,200 personnel costs (including benefits)
 - ▶ 2.3 FTE
 - ▶ \$5,895 operating costs (excluding personnel costs)
- Town
 - \$42,600 personnel costs (including benefits)
 - ▶ 1 FTE
 - ▶ \$14,600 operating expenses (excluding personnel costs; including planning board)
- Combined Workload 530 permits issued
 - ▶ Village 380 permits
 - ▶ TOV 150 permits

Chapter IX. What Exists Report.

33

CGR Inform & Empower

Community Development

- Village
 - ▶ 2.67 FTE
 - > \$218,900 in personnel costs (including benefits)
 - ▶ Budgeted revenue \$200,000
- ▶ Town =
 - \$19,400 expenditures (contractual; no staff)

Chapter X. What Exists Report

34

Next Steps

- Submit comments (tonight, comment forms, study website)
- Sign-up for email alerts about the study (www.cgr.org/potsdam)
- Attend upcoming committee meetings
- ▶ Review Options Report released in early June
- ▶ Review **Final Plan** released in early July
- Attend future public hearings (to be announced)

